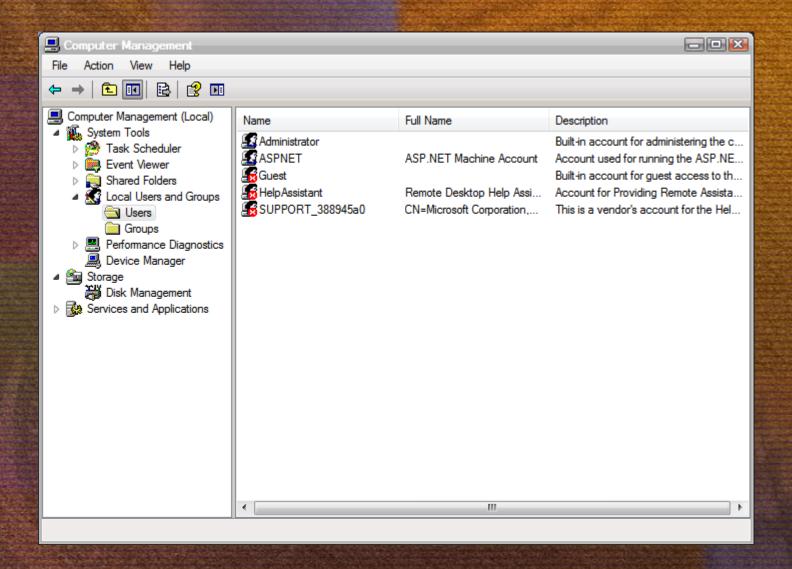
Security Overview for Windows Vista

Bob McCoy, MCSE, CISSP/ISSAP Technical Account Manager Microsoft Corporation

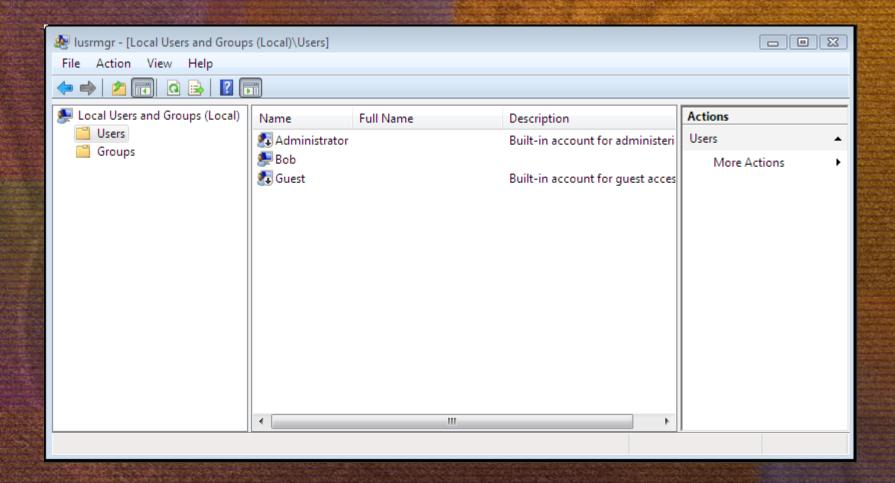
Agenda

User and group changes **Encryption changes Audit changes User rights** New and modified security options Firewall changes SMB v2 **BitLocker**

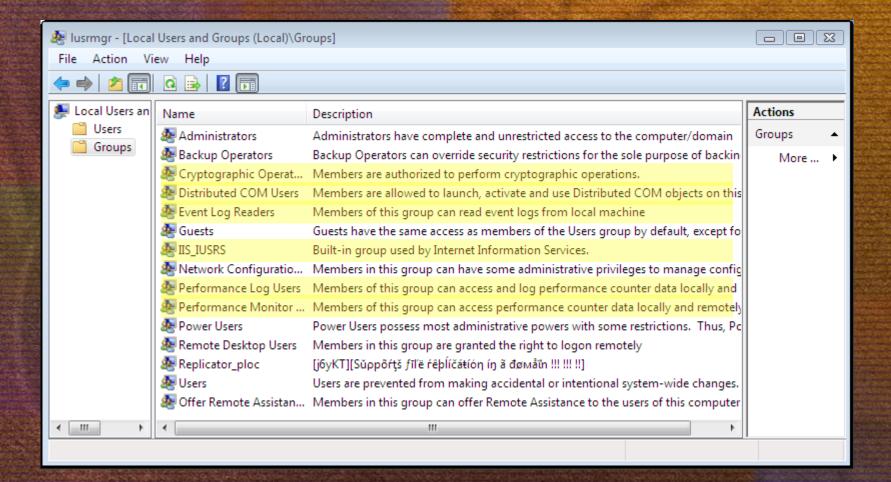
Administrator Account



Administrator Account



New Groups



Suite-B Crypto

Software and Smart Card Key Storage Providers

Cryptographic configuration

NIST ECC Prime Curves support (smart cards too)

AES

SHA-2

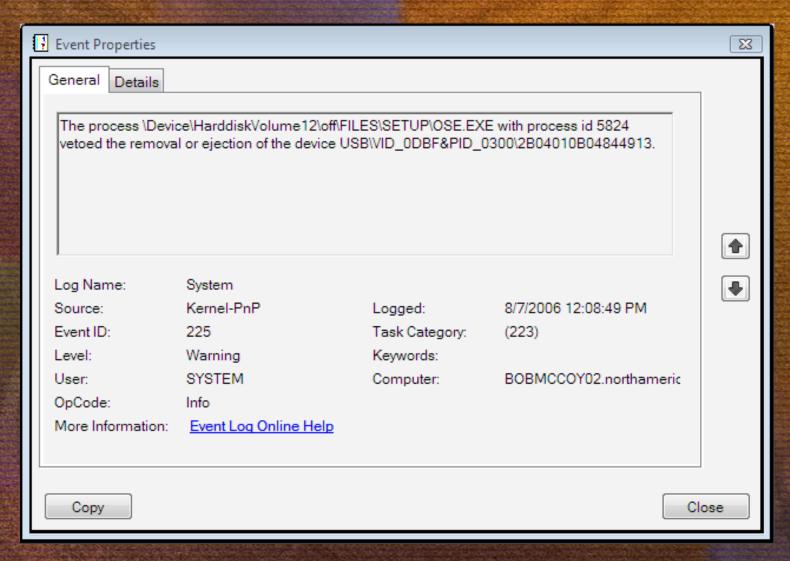
IPSec support for AES and ECDH ECC cipher suites in SSL

EFS with smart cards

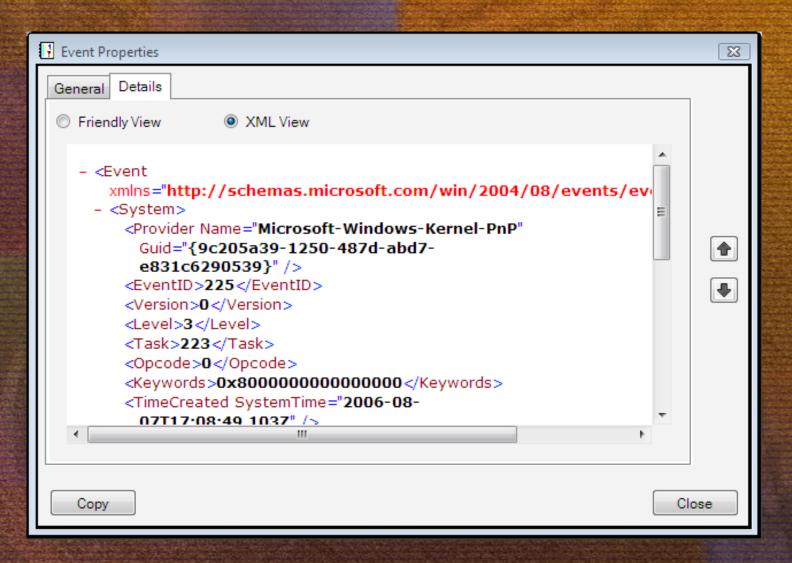
New Auditing

Registry value change audit events **AD** change audit events Improved operation-based audit **Audit events for UAC** Improved IPSec audit events including support for AuthIP **RPC Call audit events Share Access audit events Share Management events** Cryptographic function audit events NAP audit events (server only) IAS (RADIUS) audit events (server only)

Event Log Changes



Event Log Changes

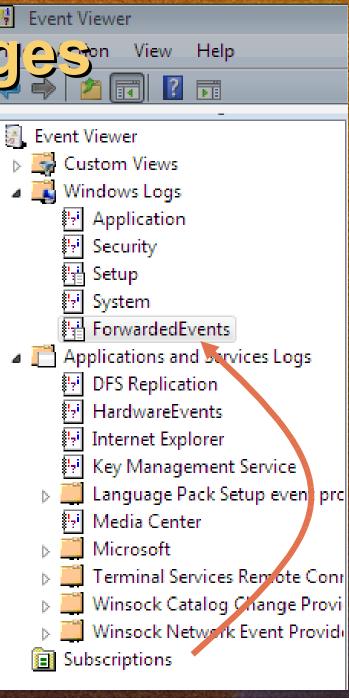


Event Log Changes Event Forwarding

Set up the service and firewall (Quick Config) on sender

Add receiver to sender's Local Admins

Set up subscriptions on receiver



User Rights & Privileges

All rights for Power Users removed Create global objects does not have INTERACTIVE

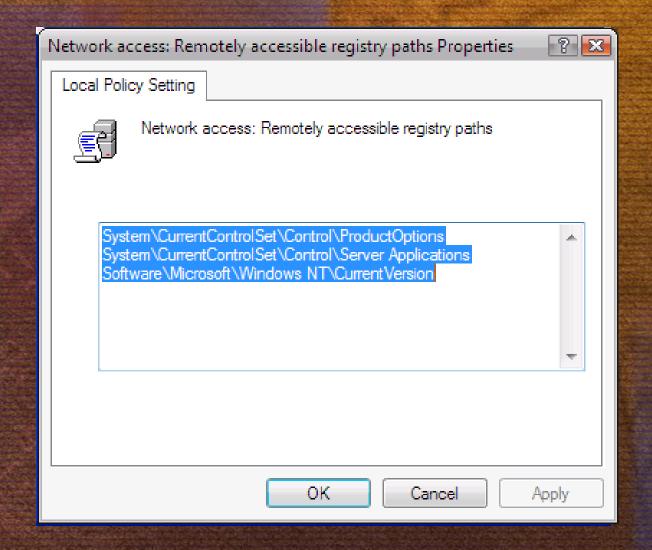
SE_IMPERSONATE has added IIS_IUSRS and removed ASPNET Logon as a service is now empty by default

New Privileges

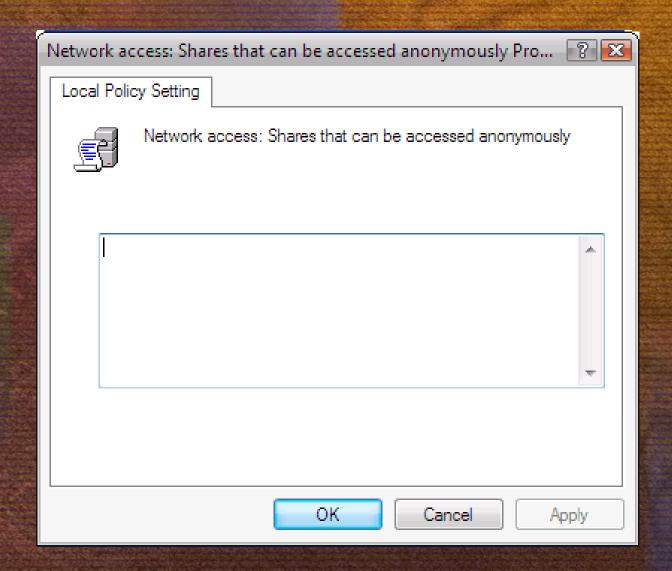
Access credential manager as a trusted caller Change time zone Create symbolic links Modify an object label Synchronize directory service data Increase a process working set

Security Optionswith Modified Defaults

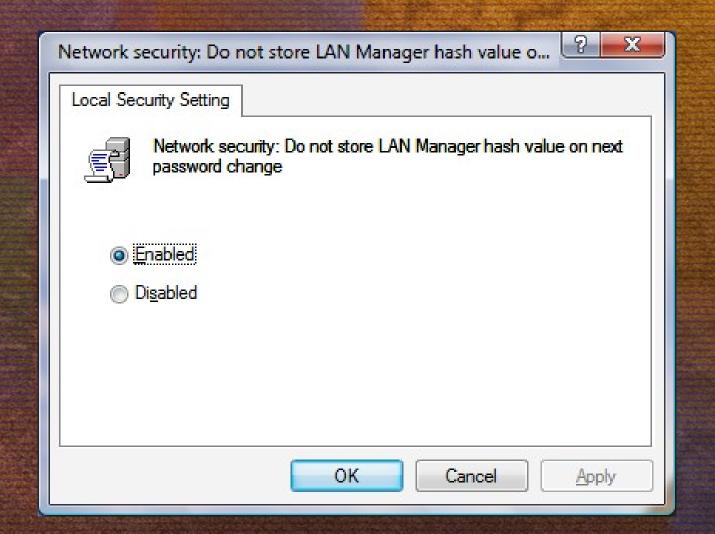
Network AccessRemotely Accessible Registry Paths



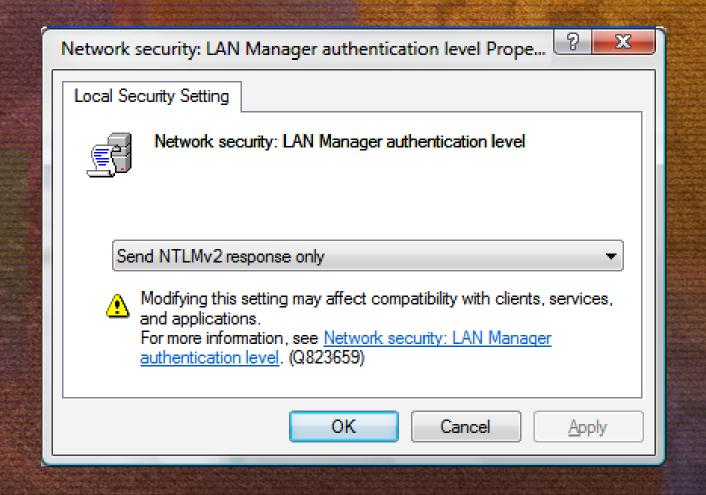
Network AccessShares That Can Be Accessed Anonymously



Network Security Do Not Store LAN Manager Hash Value on Next Password Change



Network Security LAN Manager Authentication Level

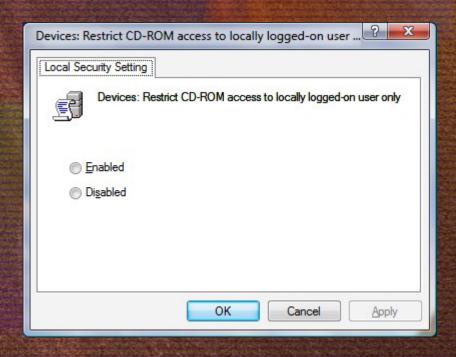


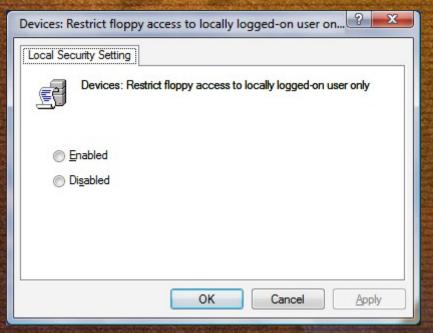
DevicesAllowed to format and eject removable media



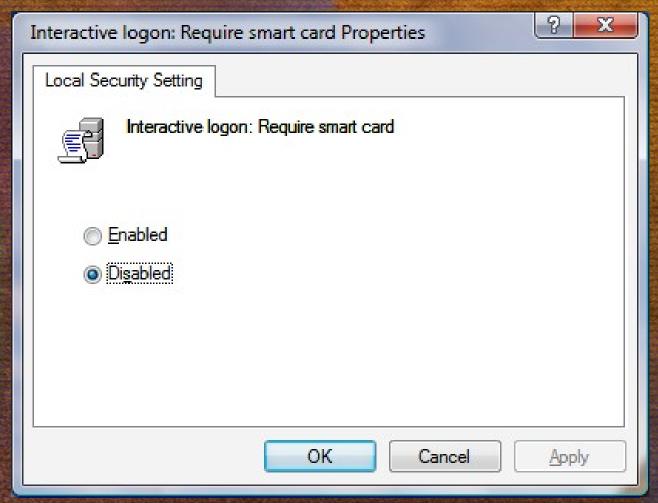
Devices

Restrict CD-ROM/Floppy Access to Locally Logged On User Only



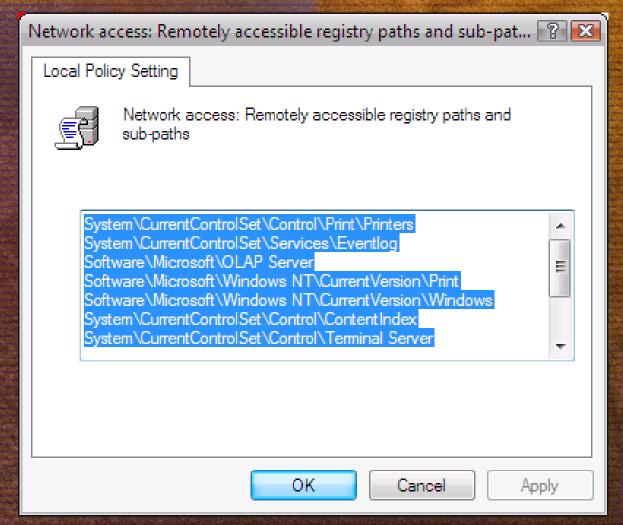


Interactive Logon Require Smart Card



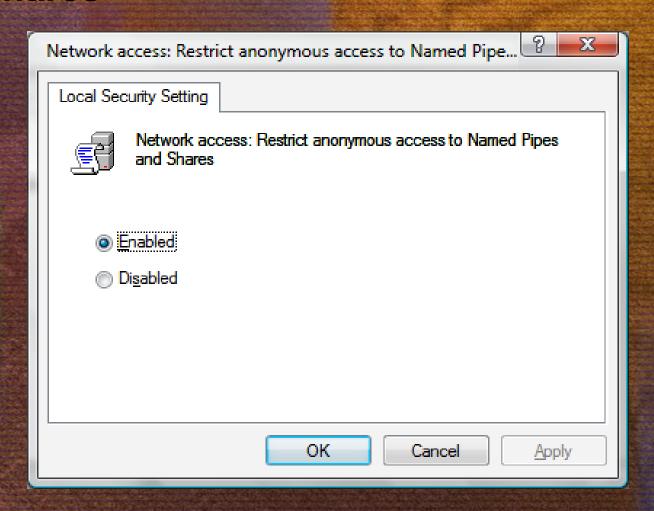
New Security Options

Network Access Remotely Accessible Registry Paths and Sub-Paths

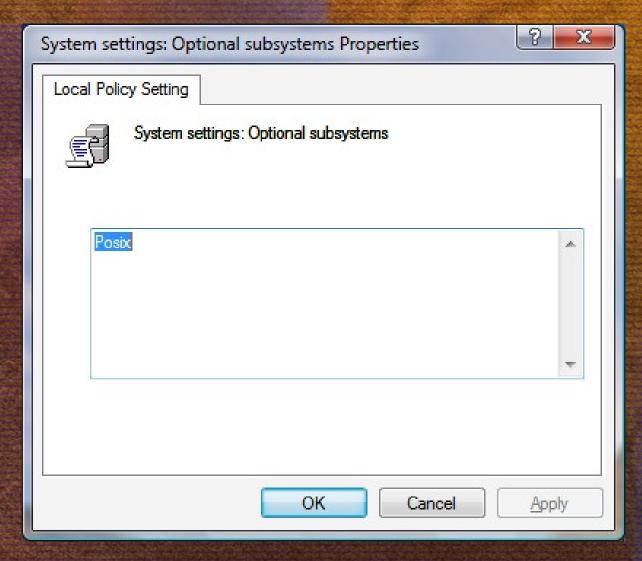


Network Access

Restrict Anonymous Access to Named Pipes and Shares



System Settings Optional subsystems



Firewall Changes Overview

Outbound filtering Filtering based on SIDs **Better management UI** 5-tuple configuration Local address, remote address, local port, remote port, protocol Integration with IPSec Three profiles Domain, now authenticates to the DCs **Private Public** Interface type support Per-user rules

Overview For your security, some settings are controlled by Group Policy Domain Profile Windows Firewall is on. Domain Profile Inbound connections that do not match a rule Windows Firewall is on. Outbound connections that do not match a ru Inbound connections that do not match a rule are allowed. Private Profile Windows Firewall is on. Outbound connections that do not match a rule are allowed. Inbound connections that do not match a rule Outbound connections that do not match a ru Private Profile Public Profile Windows Firewall is on. Windows Firewall is on. All inbound connections are blocked. Inbound connections that do not match a rule are blocked. Outbound connections that do not match a ru ■ Windows Firewall Properties Outbound connections that do not match a rule are allowed Getting Started Public Profile Authenticate communications between comp Specify how and when connections between comp security (IPsec). After specifying how to protect co Windows Firewall is on. connections you wish to allow. Connection Security Rules All inbound connections are blocked. View and create firewall rules Outbound connections that do not match a rule are allowed. Create rules to allow or block connections to specif on criteria such as whether the connection is author If a connection does not match a specified rule, the derauit penavior applies ■ Inbound Rules Outbound Rules

SMB v2

Only 16 commands (80 in SMB v1) Implicit sequence number speeds up hashing SHA-256 signatures (MD-5 in SMBv1) Handles reconnections more reliably Client-side file encryption Symbolic links across shares (disabled

by default)
Better load balancing mitigates

BitLocker The Threats

Computer is lost or stolen

Theft or compromise of data

Attack against corporate network

Damage to OS if attacker installs alternate OS

Difficult and time-consuming to truly erase decommissioned disks

Existing ways to mitigate these threats are too easy for user to circumvent

Secure Startup

boot	attack	Protect system from offline software-based attacks
integrity	Lock tampered systems	Prevent boot if monitored files have been altered
		All data on the volume is encrypted: user, system, page, hibernation, temp, crash dump
	Umbrella protection	Third-party apps benefit when installed on encrypted volume
equipment	Simplify recycling	Render data useless by deleting TPM key store
recycling	Speed data deletion	Erasing takes seconds, not hours

Requires TPM 1.2 Chip

- Microcontroller affixed to motherboard Stores keys, passwords, digital certificates For BitLocker, TPM stores volume encryption key
 - Key released only when system boots normally; compares each boot process against previously stored measurements
 - Any changes made to encrypted volume renders key irretrievable
 - No user interaction or visibility
 - Keys can be archived in Active Directory for the inevitable "Oh shoot!" moment
 - Prohibits use of software debuggers during boot

Won't EFS Protect Me?

- Not quite it's good for those who know what they're doing
- Users often store data on the desktop is it EFSed?
- EFS doesn't protect the operating system
- EFS is very strong against attacks
 - Four levels of key protection
 - Properly configured, EFS is computationally infeasible to crack

Continuum of Protection

	BitLocker	EFS	RMS
Laptops			
Branch office servers			
Local single user file protection (Windows partition only)			
Local multi-user file protection			
Remote file protection			
Untrusted administrator			
Remote document policy enforcement			

OS Co-Existence

BitLocker encrypts Windows partition only

You won't be able to dual-boot another OS on the same partition

OSes on other partitions will work fine

Attempts to modify the protected Windows partition will render it unbootable

Replacing MBR

Modifying even a single bit

Enabling BitLocker

- Create a 1.5GB active partition
 - This becomes your "system" partition where OS boots
 - The TPM boot manager uses only 50MB
 - Windows runs from on your "boot" partition—where the system lives
- **Enable TPM chip usually in system BIOS**
- **Enable BitLocker in Security Center**
 - **Update hard disk MBR**
 - **Encrypt Windows "boot" partition**
 - **Generate symmetric encryption key**
 - Store key in TPM
 - **Encryption begins after reboot**

Doesn't Stop Everything

- Hardware debuggers
- Online attacks BitLocker is concerned only with the system's startup process
- Post logon attacks
- Sabotage by administrators
- Poor security maintenance

BitLocker Deployment

Requires hardware and software upgrades

Phase in, start with high priority computers

Mostly a feature for laptops

Also consider for desktop computers in insecure environments (factory floor, kiosk, ...)

Enterprise key management Hardware lifecycle management

Mcrosoft®

© 2002 Microsoft Corporation. All rights reserved.

This presentation is for informational purposes only. Microsoft makes no warranties, express or implied, in this summary.